15 MARCH 2023

# ROAD TO 2030 SANLORENZO'S RESPONSIBLE GROWTH

2023-2025 BUSINESS PLAN

PALAZZO MEZZANOTTE, MILAN

**SANLORENZO** 



# **Management team**



MASSIMO PEROTTI Chairman & Chief Executive Officer



FERRUCCIO ROSSI Executive Director & General Manager



CARLA DEMARIA Executive Director & Bluegame Chief Executive Officer



ATTILIO BRUZZESE Group Chief Financial Officer

© 2023 SANLORENZO S.P.A.

# Our strategy in numbers: drivers for superior shareholders' return

- 1. 2022 record year results and 2023-2025 key targets
- 2. Road to 2030: the pillars of our quiet luxury
- 3. Maison Sanlorenzo: pioneering a new language in yachting
- 4. Our strategy in numbers: drivers for superior shareholders' return
- 5. Closing remarks

# Our strategy in numbers: drivers for superior shareholders' return

- 1. 2022 record year results and 2023-2025 key targets
- 2. Road to 2030: the pillars of our quiet luxury
- 3. Maison Sanlorenzo: pioneering a new language in yachting
- 4. Our strategy in numbers: drivers for superior shareholders' return
- 5. Closing remarks

# 10 DECEMBER 2019: IPO on the Milan Stock Exchange



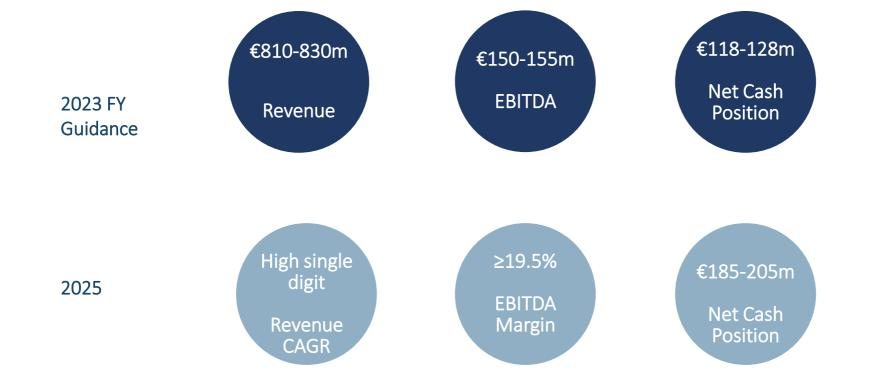
## **2019-2022** results

Our main achievements since the IPO in 2019

Strong performances exceeding all the guidance ranges



# 2023-2025 new and higher financial targets



# Our strategy in numbers: drivers for superior shareholders' return

- 1. 2022 record year results and 2023-2025 key targets
- 2. Road to 2030: the pillars of our quiet luxury
- 3. Maison Sanlorenzo: pioneering a new language in yachting
- 4. Our strategy in numbers: drivers for superior shareholders' return
- 5. Closing remark

## **ROAD TO 2030: THE PILLARS OF OUR QUIET LUXURY**

- A. Sustainability and technology for a shift in the yachting paradigm
- B. Product pipeline: shaping the future
- C. A new proposition offering high value services to Sanlorenzo's customers
- D. Direct distribution in key markets
- E. Production capacity and supply chain strategy



## Marginal impact of yachting in total GHG shipping emissions

- Shipping: 1.7% of overall emissions
- Yachting: 0.22% of shipping emissions

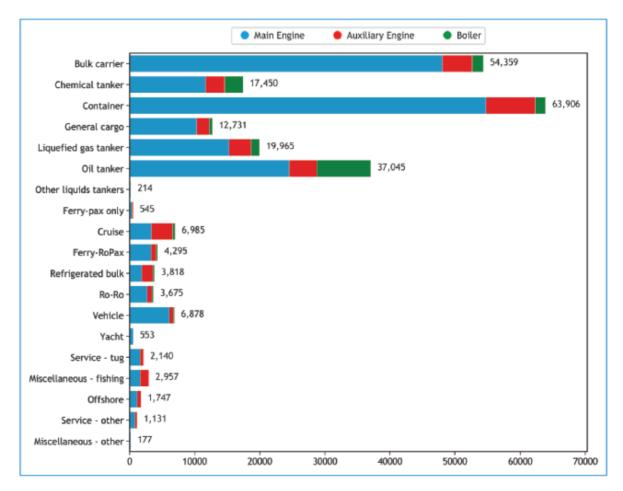
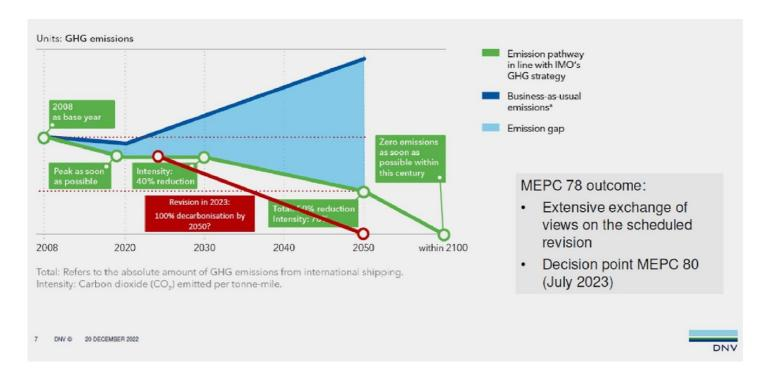


Figure 5 – International, voyage-based allocation, HFO-equivalent fuel consumption (thousand tonnes), 2018, split by main engine, auxiliary engine and boiler. Highlighted values are in thousand tonnes



# Sustainability is no longer an option

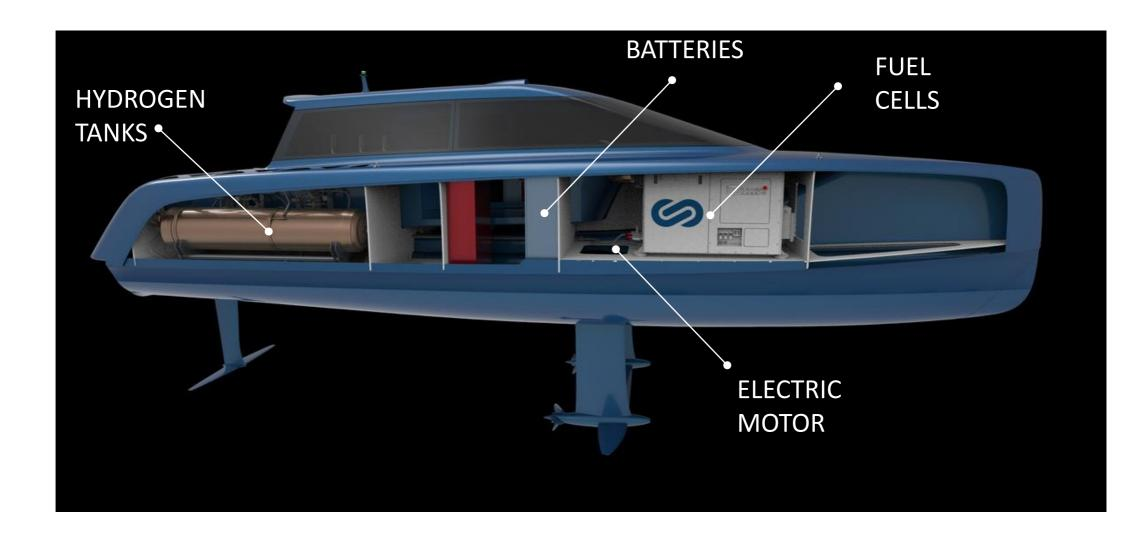
- Framework is constantly evolving, both from a technological and regulatory standpoint
- Keeping a close eye on IMO and EU regulatory path will be key
- IMO GHG reduction program New agenda as of 15 December 2022.






# **Bluegame BGH**

MAIN SYSTEM LAYOUT





# Bluegame BGM65HH (Hydrogen-hybrid)



#### 1. Hybrid cruising mode

#### **ZERO EMISSION AT LOW SPEED**

Cruising 10 hours at 8 kn or 4 hours at 10 kn batteries to cover the peaks and achieve 11-12 kn

#### 2. Traditional cruising mode

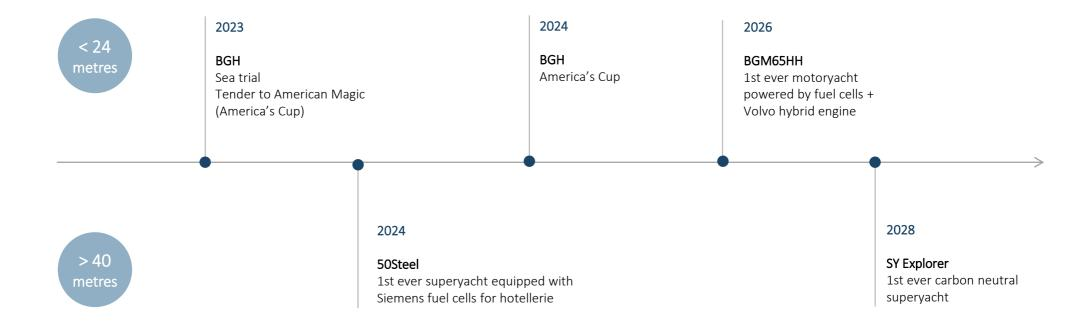
HIGH SPEED IN DIESEL MODE (max 21 kn)
Main engines ON, generator and fuel cells OFF,
E-motors to manage hotel load and/or fast
recharge the batteries

#### 3. Zero emission at anchor

**ZERO EMISSIONS AT ANCHOR** (up to 50 hrs) fuel cells to provide the average power for hotel load (10kw), batteries OFF or in recharge mode



# The milestones of our roadmap



# Pioneering the application of green technologies, supported by agreements with major global players





Significant extension of ranges, increasing average size

<b>BUSINESS UNIT</b>	2022	2023-2025		2025
	#Models	New	Updated	#Models
Yacht	13	4	4	17
Superyacht	7	1	4	8
Bluegame	6	5	1	11
Total	26	10	9	36



# An iconic timeless design

1958 1995 2010









Yacht – SP110



Superyacht – 73Steel DE



Bluegame – BGM75





## **Overview of Sanlorenzo High-End Services**

#### The reason why

- Add a strong competitive advantage in Sanlorenzo's value proposition
- Increase loyalty of clients who will experience an effectively advantageous and peace-of-mind relationship with the shipyard
- Strengthen the brand positioning in the top end luxury segment

#### A 360° premium service package

- Sanlorenzo Charter Fleet, the first monobrand charter fleet ever (Equinoxe acquisition)
- Crew training through Sanlorenzo Academy
- Tailor-made leasing/financing and insurance package
- Maintenance, refit and restyling services through Sanlorenzo Timeless



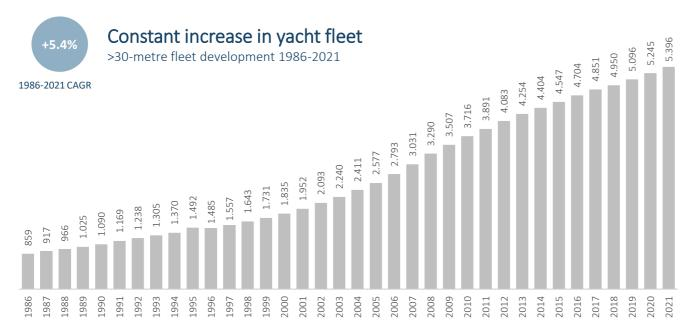


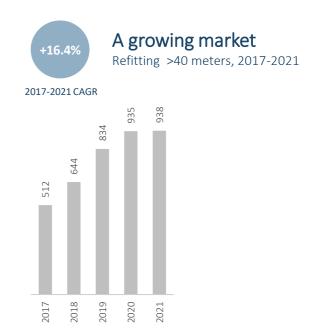
### **Maintenance & Refit services**

High potential anti-cyclical activities consistently expanding

A Two-step approach:

- Offering a 3-5 year contractual maintenance package, extending the warranty period
- Refit activities, upside in the business plan

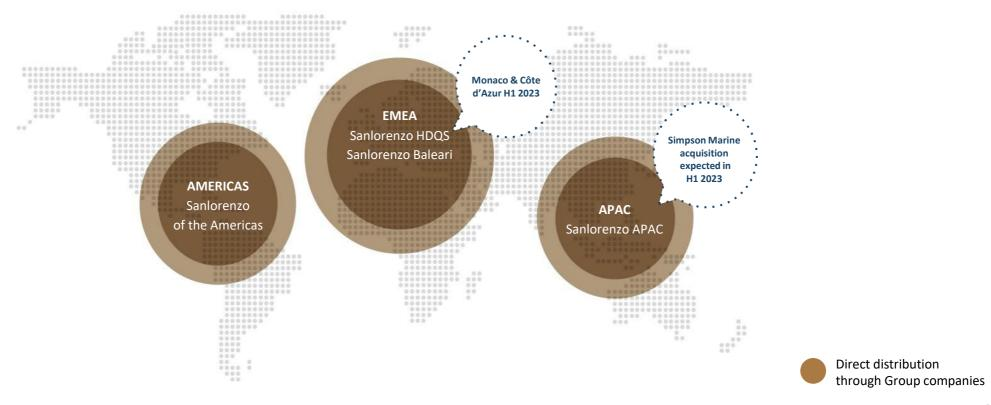






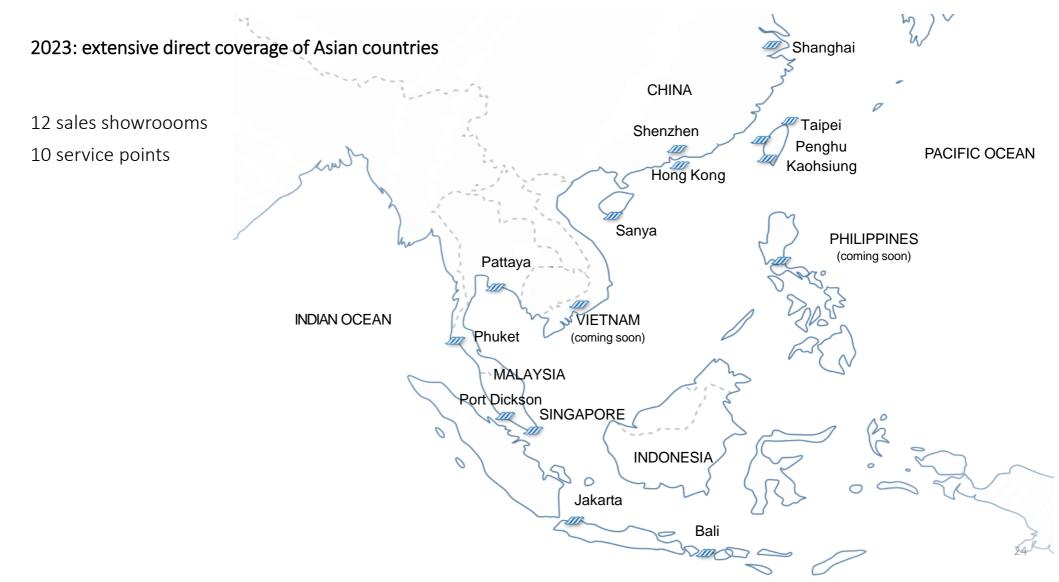
# **Direct global coverage strategy**

Extension of direct distribution in key markets – Americas, APAC, EMEA (Monaco/Côte d'Azur, Balearic Islands) so as to increase profitability, to enhance value proposition and to facilitate cross selling in high end services





# **Acquisition of Simpson Marine**



# **Acquisition of Simpson Marine**

Singapore



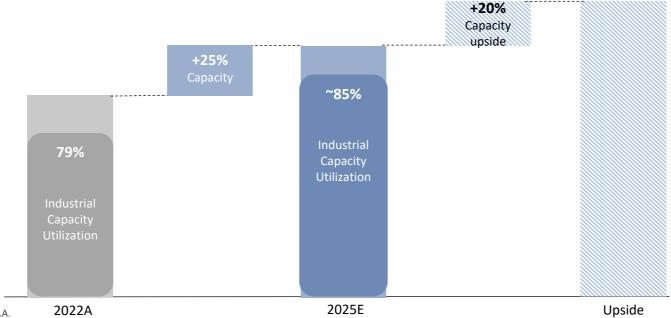




## Increasing production capacity to support revenue growth

#### Progressive investments to enhance capacity increase

- Production capacity 2022 of ~100K square meters, 79% utilized
- $\bullet$  +25% increase in production capacity in the 2023-2025 period along with optimization of current industrial facilities to target  $\sim$  85% utilization by the end of 2025
- Additional ~20% industrial capacity (on properties already owned) to support potential upside in production volumes



## **Equity investments in strategic supply chain players**

Disciplined investments in vertical integration of key manufacturing processes through partnerships and minority equity stakes in strategic suppliers

#### Objectives:

- Secure procurement of key materials and making
- Add new production capacity
- Increase agility and flexibility in manufacturing processes
- Ensure direct quality control over production
- Extend Sanlorenzo's sustainable standards to the supply chain
- Arbatax: new site dedicated to the production of small/medium-size composite semi-finished parts, expected to be fully operational in 1H2023, with further potential of expansion

	ARPENSALO A	DUERRE	SEAST NERGY VACHT ELECTRICAL SYSTEMS	ARBATAX
Activity	Metal carpentry	Furnishings	Electrical system	Composite parts
Stake	48%	33%	49%	100%

# Our strategy in numbers: drivers for superior shareholders' return

- 1. 2022 record year results and 2023-2025 key targets
- Road to 2030: the pillars of our quiet luxury
- 3. Maison Sanlorenzo: pioneering a new language in yachting
- 4. Our strategy in numbers: drivers for superior shareholders' return
- 5. Closing remarks



# Maison Sanlorenzo: Pioneering a new language in yachting

- A. Maison Sanlorenzo
- B. From sustainability to responsibility



## **Maison Sanlorenzo since 1958**





# **Interior design**

#### Bringing on board for the first time interior design archistars













PIERO LISSONI

STUDIO LIAIGRE – G. ROLLAND

JOHN PAWSON

STUDIO CITTERIO

DORDONI ARCHITETTI

PATRICIA URQUIOLA



# **Design beyond interiors**







# **Docking in art**

The contamination of interior design and architecture has naturally led Sanlorenzo into the world of art



Milan Design Week – FABBRICA (2022)



Milan Design Week - THE ARK (2019)



Milan Design Week - LA MACCHINA IMPOSSIBILE (2023)



Art Basel, exclusive partner since 2018

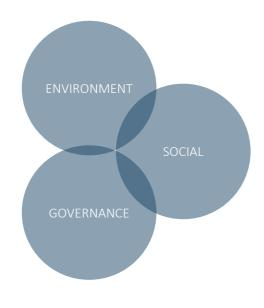


Art Basel Miami Beach (2022)



# **Outgrowing our DNF commitments**

A new culture that embraces all stakeholders in a common journey



Training: Sanlorenzo Academy 2018 Engaging & supporting suppliers

Fondazione Sanlorenzo

2022



- 50-60 target graduates per year
- 60% of the graduates hired
- Access to SL Academy
- Access to Sanlorenzo's structured financial platform
- Foster young people's educational path
- Support and promote the development of the Italian minor Islands
- Promote Art and Culture
- Headquarters in a Venice historical building

## **AGENDA**

- 1. 2022 record year results and 2023-2025 key targets
- 2. Road to 2030: the pillars of our quiet luxury
- 3. Maison Sanlorenzo: pioneering a new language in yachting
- 4. Our strategy in numbers: drivers for superior shareholders' return
- 5. Closing remarks



# Our strategy in numbers: drivers for superior shareholders' return

A. Market scenario

B. 2023-2025 solid growth profile



### Increase in UHNWIs underpinning the yachting market growth

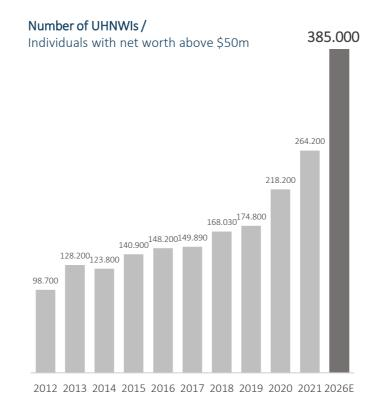
Growth of target customers in key geographies and a penetration rate of luxury yachting estimated below 3% testify to a large untapped potential client base

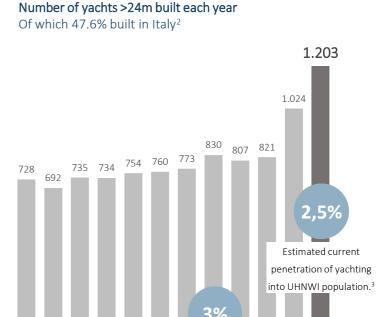


Average annual increase in UHNWIs between 2012 and 2021<sup>1</sup>



Expected average annual increase in UHNWIs from 2021 to 2026<sup>1</sup>





2012 2013 2014 2015 2016 2017 2018 2019 2020 2021 2022 2023

Source: Credit Suisse Global Wealth Report 2022.

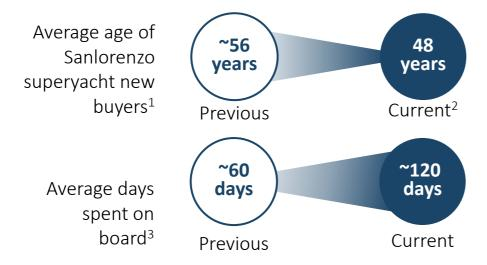
<sup>.</sup> Source: Global Order Book 2023 – BOAT International, December 2022. The Global Order Book counts all projects over 24 metres length overall on order or in build signed with a minimum 10% deposit received, on 1 September each year

Source: Deloitte Boating Market Monitoring 2023



### A new client mindset is shaping the yachting industry

The willingness to enjoy intimate and safe stays is attracting a new generation of yacht buyers



- Search for a well-balanced life with freedom, safety and privacy
- New technologies for connectivity, significantly extending the time spent on board
- Sanlorenzo is still leveraging on its high customer retention, benefitting from clients' trading-up

4.5 years

Frequency with which a SL repeat client changes yacht<sup>4</sup>

+ 68.6%

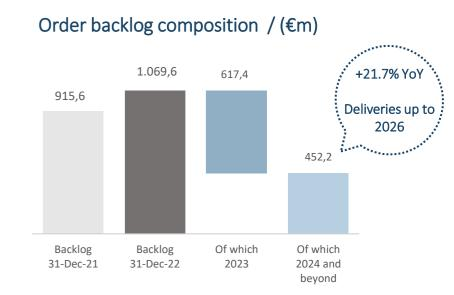
Average increase in value of the latest yacht bought by a SL repeating client versus the previous one<sup>4</sup>

- 1. Based on the contracts for the sale of superyachts signed between 2016 and 2020
- 2. Based on the contracts for the sale of superyachts signed in 2021 and H1 2022
- Based on discussions with clients
- 4. Based on the contracts signed with repeat clients from 2012 to H1 2022



### Visibility on coming years persistently increasing

- A robust, growing backlog boosted by a continuously increasing high demand
- €1.1bn backlog cleared from FY 2022 Net Revenues New Yachts, +16.8% YoY, 93% sold to final clients
- Approx. 75% 2023 revenue coverage, plus €450m revenue in 2024 and beyond
- Very limited stock available in our brand representatives network
- Extremely low availability of second hand yachts in the market



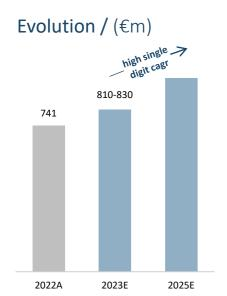


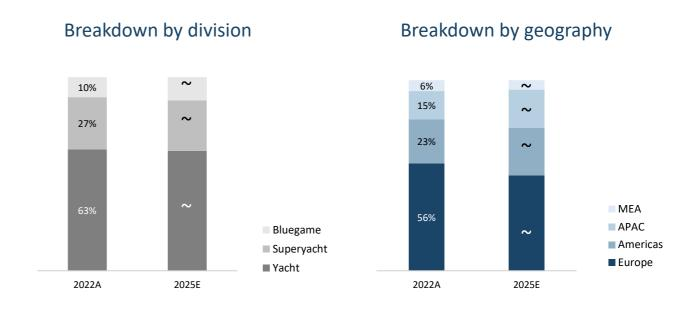
### **Steady top line increase**

High single digit revenue growth driven by price and product mix



- ~3% price increase per year
- Shift towards larger yachts in each business unit
- Consistent organic growth

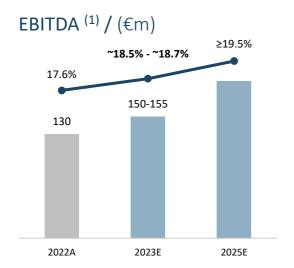




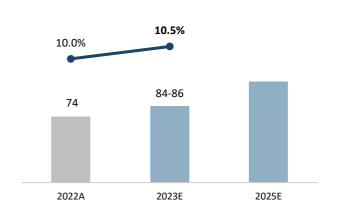
### Strong focus on profitability: continued expansion of margins

### EBITDA margin equal to or above 19.5% in 2025

- '22-'25 CAGR acceleration in profitability key metrics
- Shift towards larger yachts in each business unit
- Direct distribution in key markets and verticalization in strategic supply chain
- Higher absorption of fixed costs and operating efficiencies
- Consistent and progressive increase in superyacht margins







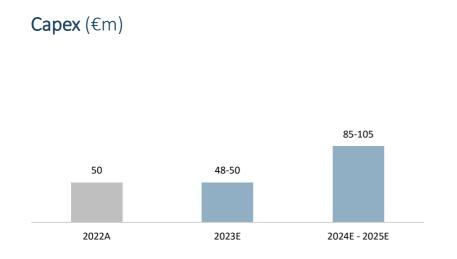


### Remarkable cash generation and sound balance sheet

Net cash position expected to more than double in three years

- Disciplined approach to capex, mainly dedicated to boost R&D and production capacity
- Continued sustained cash conversion
- Neutral net working capital thanks to a unique business model
- 30-40% dividend pay-out expected









# 2023-2025 solid growth profile focused on margin expansion and cash generation

€m Margin as % of Net Revenues New Yachts	2019 Actual	2020 Actual	2021 Actual	2022 Actual	2023 Guidance	2025 <sup>5</sup> Outlook
Net Revenues New Yachts <sup>1</sup> YoY GROWTH %	455.9	457.7 +0.4%	585.9 +28.0%	740.7 +26.4%	810-830 +11%	HIGH SINGLE-DIGIT Revenue CAGR '23-'25
EBITDA <sup>2</sup> YoY growth %	66.0	70.6 +7.0%	95.5 +35.3%	130.2 +36.3%	150-155 +17%	
EBITDA Margin <sup>2</sup> YoY GROWTH %	14.5%	15.4% +0.9%	16.3% +0.9%	17.6% +1.3%	18.5%-18.7% +1.0%	≥19.5%
Group Net Profit YoY GROWTH %	27.0	34.5 +27.7%	51.0 +47.8%	74.2 +45.5%	84-86 +15%	
Capex <sup>3</sup> YoY growth %	51.4	30.8 -40.1%	<b>49.2</b> +59.7%	50.0 +1.6%	48-50 -2%	95-105 Cumulated '24-'25
Net Cash Position <sup>4</sup> CASH GENERATION	(9.1)	3.8 +12.9	39.0 +35.2	100.3 +61.3	118-128 +18-28	185-205 100+ cash generation

<sup>1.</sup> Calculated as the sum of revenues from the sale of new yachts (recognised over time with the cost-to-cost method) and pre-owned boats, net of commissions and trade-in costs of pre-owned boats.

<sup>2.</sup> The figures from 2019 to 2022 refer to Adjusted EBITDA; the figures from 2023 to 2025 refer to reported EBITDA, which deferred from Adjusted EBITDA for less than 0.5%

<sup>8.</sup> Increases in property, plant and equipment and intangible assets, net of the carrying amount of related disposals, at constant perimeter. FY 2022 reported figure €59.0m, including the consolidation of Polo Nautico Viareggio S.r.I., I.C.Y. S.r.I. and Equinoxe S.r.I.

<sup>.</sup> Calculated in accordance with ESMA document 32-382-1138, 4 March 2021. A positive figure indicates a net cash position.

For the guidance range, annual growth is calculated on the average figure.

### **AGENDA**

- 1. 2022 record year results and 2023-2025 key targets
- 2. Road to 2030: the pillars of our quiet luxury
- 3. Maison Sanlorenzo: pioneering a new language in yachting
- 4. Our strategy in numbers: drivers for superior shareholders' return
- 5. Closing remarks

### **Closing Remarks**

- Strong acceleration of UHNWIs matched with low penetration in the potential market
- Leaders in the sustainable journey to carbon neutrality in yachting
- Progressive expansion in industrial capacity to support growth
- Solid visibility of future performances
- Strategic decisions driven by profitability
- Confirmed resilience of the excellent business model in a new scenario
- Robust cash conversion
- Sound use of cash:
  - 30-40% dividend pay-out expected, excluding extraordinary capex and M&A
  - M&A based on selected criteria consistent with our brand positioning
  - Infrastructure capex to further develop the High-end Services business

## Q&A

### **Notice to recipient**

This presentation is being provided to you solely for your information and it may not be reproduced or redistributed to any other person.

The information contained in this presentation, which has been prepared by Sanlorenzo S.p.A. (the "Company") and its consolidated subsidiaries (together, the "Group") and it is under the responsibility of the Company, does not constitute or form part of any offer to sell or issue or invitation to purchase or subscribe for, or any solicitation of any offer to purchase or subscribe for, any securities of the Company, nor shall it or any part of it nor the fact of its distribution form the basis of, or be relied on in connection with, any contract or investment decision. The information and opinions contained in this document are provided as at the date of the presentation and are subject to change. Neither the Company nor the Group are under any obligation to update or keep current the information contained in this presentation.

The director in charge of preparing the corporate accounting documents, Attilio Bruzzese, declares that pursuant to and for the purposes of article 154-bis, paragraph 2 of Italian Legislative Decree no. 58 of 1998, the accounting information contained in this document corresponds to company documents, ledgers and accounting records.

Forward-Looking Statements: this document may include projections and other "forward-looking" statements within the meaning of applicable securities laws. In particular, all statements that address expectations or projections about the future, including statements about operating performance, market position, industry trends, general economic conditions, expected expenditures, cost-savings, synergies and financial results, are forward-looking statements. Consequently, any statements contained herein that are not statements of historical fact are forward-looking statements. Forward-looking statements are based on assumptions and current expectations and involve a number of known and unknown risks, uncertainties and other factors that could cause actual results, levels of activity, performance or achievements expressed or implied by such forward-looking statements. Accordingly, actual events or results or actual performance of the Company or the Group may differ significantly, positively or negatively, from those reflected or contemplated in such forward-looking statements made herein. The Group expressly disclaims any duty, undertaking or obligation to update publicly or release any revisions to any of the information, opinions or forward looking statements contained in this document to reflect any events or circumstances occurring after the date of the presentation of this document. No representation or warranty is made as to the achievement or reasonableness of, and no reliance should be placed on, such forward-looking statements.

Any reference to past performance or trends or activities of the Company shall not be taken as a representation or indication that such performance, trend or activity will continue in the future.

This presentation contains alternative performance indicators that are not recognized by IFRS. Different companies and analysts may calculate these non-IFRS measures differently, so making comparisons among companies on this basis should be done very carefully. These non-IFRS measures have limitations as analytical tools, are not measures of performance or financial condition under IFRS and should not be considered in isolation or construed as substitutes for operating profit or net profit as an indicator of our operations in accordance with IFRS.

#### Contacts

www.sanlorenzoyacht.com investor.relations@sanlorenzoyacht.com

## Alternative performance indicators: definitions

Net Revenues New Yachts	Net Revenues New Yachts are calculated as the sum of revenues from the sale of new yachts (recognised over time with the cost-to-cost method) and pre-owned boats, net of commissions and trade-in costs of pre-owned boats.
EBITDA	EBITDA is calculated by adding amortisation/depreciation expenses to operating profit/loss. EBITDA margin is calculated on Net Revenues New Yachts.
Adjusted EBITDA	Adjusted EBITDA is calculated by adding amortisation/depreciation expenses to operating profit/loss, excluding minor non recurring items. Adjusted EBITDA margin is calculated on Net Revenues New Yachts.
Investments or capex	Investments refer to increases in property, plant and equipment and intangible assets, net of the carrying amount of related disposals.
Net working capital	Net working capital is calculated as the sum of trade receivables, contract assets, inventories and other current assets, net of trade payables, contract liabilities, provisions for current risks and charges and other current liabilities.
Net cash position	Net financial position is calculated on the basis of guidelines issued by ESMA and reported in ESMA document 32-382-1138 of 4 March 2021 (Consob Warning Notice no. 5/21 for Consob Communication DEM/6064293, 28 July 2006), as the sum of liquidity (including cash equivalents and other current financial assets), net of current and non-current financial indebtedness, including the fair value of hedging derivatives. If positive, it indicates a net cash position.

48